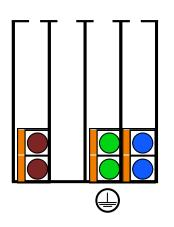
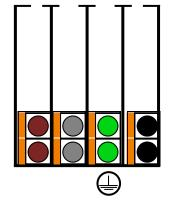
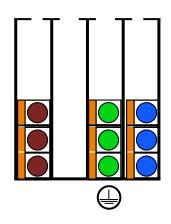
JBX Pro - 221-4 Applications



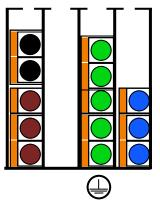
Twin & Earth Joint



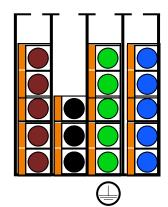
3-Core & Earth Joint



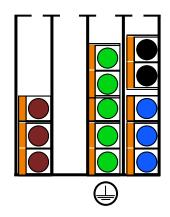
Spur Lighting or Power



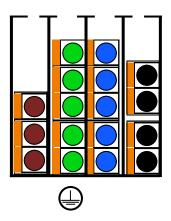
Light Fitting with Switch & Loop



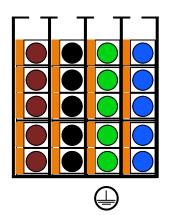
Light & Loop + Timer Overrun Extractor Fan



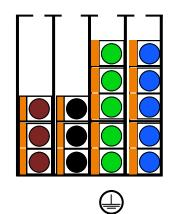
Ceiling Rose Replacement



Loop + Switching 2 Separate Loads



4 Smoke alarms with Interconnect



Recessed light with switch + supply loop & S/L Loop

